The City of Calgary Community Profiles



Bankview

Community Profiles contain demographic and household information from the 2021 <u>Census of</u> <u>Canada</u>. The data was provided by Statistics Canada, accessed using the <u>Community Data</u> <u>Program</u>.

Document reference: The City of Calgary. (2023). The City of Calgary Community Profiles. https://www.calgary.ca/communities/profiles.html

Numbers and percentages may not always match the table and chart totals due to rounding.

<u>Underlined red text</u> provide links to external websites, or to the document glossary.

For more information, visit our <u>webpage</u> or contact <u>socialresearch@calgary.ca</u>.

2021 Census of Canada Snapshot

Bankview=

Calgary=

Population in private households in 2021:



Per cent households spending 30% or more of total income on shelter in 2021



Median total household income (before tax) in 2020:

\$57,600 \$ \$ \$ 98,000

Contents	
2021 Census of Canada Snapshot	<u>1</u>
Population and Dwellings	2
Families and Households	<u>3</u>
Languages	<u>5</u>
Indigenous Identity and Languages	<u>7</u>
Immigration and Population Diversity	<u>8</u>
Education	<u>13</u>
Employment	<u>14</u>
Income	<u>16</u>
Housing and Mobility	<u>18</u>
Transportation to Work	22
Bankview Map	<u>23</u>
Glossary	<u>25</u>

Population distribution by age in 2021:

0-14 years: 9%



18%

Per cent immigrants in 2021



Per cent individuals who speak English most often at home



The City of Calgary | P.O. Box 2100 Stn. M | Calgary, AB, Canada T2P 2M5 | calgary.ca

Population and Dwellings

Number of Persons by Age Group

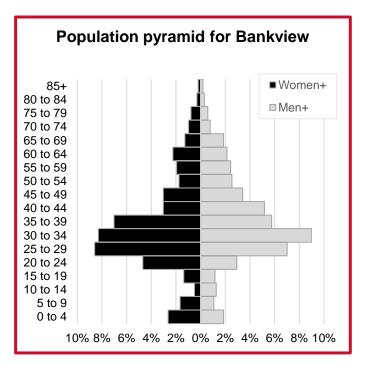
Bankview		
	Number	Per cent
Population in private	5 1 2 5	100%
households	5,125	100 %
0 to 14 years	460	9%
15 to 64 years	4,290	84%
65 to 84 years	350	7%
85 years and over	20	0%

Number of Persons by Age and Gender

Bankview			
	Total	Men +	Women +
Population in			
private	5,125	2,545	2,580
households			
0-4	235	95	135
5-9	140	55	85
10-14	85	65	25
15-19	125	60	70
20-24	390	150	240
25-29	805	360	440
30-34	890	460	425
35-39	655	295	360
40-44	420	265	155
45-49	335	175	155
50-54	220	130	90
55-59	230	125	100
60-64	225	110	115
65-69	155	95	65
70-74	90	40	50
75-79	75	30	40
80-84	30	15	15
85-89	15	10	10
90-94	0	0	0
95-99	0	0	0
100 years and over	0	0	0

Calgary		
	Number	Per cent
Population in private households	1,291,790	100%
0 to 14 years	235,540	18%
15 to 64 years	888,985	69%
65 to 84 years	152,425	12%
85 years and over	14,845	1%

Calgary			
	Total	Men +	Women +
Population in			
private	1,291,790	642,145	649,640
households			
0-4	73,800	37,695	36,100
5-9	80,425	41,045	39,375
10-14	81,320	42,210	39,110
15-19	73,365	37,885	35,480
20-24	77,870	39,840	38,030
25-29	87,765	43,805	43,965
30-34	105,560	51,730	53,830
35-39	110,270	53,975	56,295
40-44	99,595	48,710	50,885
45-49	91,045	45,100	45,950
50-54	84,290	42,315	41,980
55-59	82,100	40,840	41,260
60-64	77,125	38,180	38,945
65-69	61,585	30,075	31,510
70-74	45,385	21,685	23,700
75-79	27,835	13,170	14,665
80-84	17,620	7,660	9,960
85-89	10,120	4,385	5,735
90-94	3,805	1,590	2,220
95-99	800	245	550
100 years and over	115	15	105



Population pyramid for Calgary ■Women+ 85+ 80 to 84 ■Men+ 75 to 79 70 to 74 65 to 69 60 to 64 55 to 59 50 to 54 45 to 49 40 to 44 35 to 39 30 to 34 25 to 29 20 to 24 15 to 19 10 to 14 5 to 9 0 to 4 10% 8% 6% 4% 2% 0% 2% 4% 6% 8% 10%

Families and Households

Private Households by Household Size

Bankview		
	Number	Per cent
Private households	3,200	100%
1 person	1,850	58%
2 persons	980	31%
3 persons	220	7%
4 persons	125	4%
5 or more persons	30	1%
Average household size	1.6 persons	

Calgary		
	Number	Per cent
Private households	502,310	100%
1 person	132,725	26%
2 persons	159,970	32%
3 persons	79,970	16%
4 persons	79,615	16%
5 or more persons	50,030	10%
Average household size	2.6 person	s

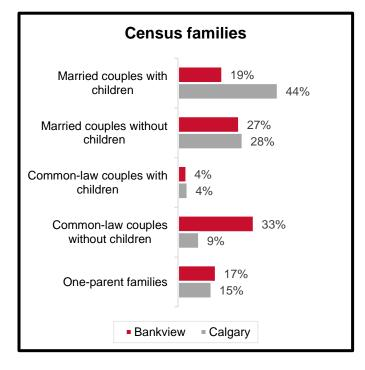
Census Families

Bankview		
	Number	Per cent
Census families	1,085	100%
Couple families	905	83%
Married couples	505	47%
With children	210	19%
Without children	290	27%
Common-law couples	400	37%
With children	40	4%
Without children	360	33%
One-parent families	180	17%

Calgary		
	Number	Per cent
Census families	356,300	100%
Couple families	304,085	85%
Married couples	256,205	72%
With children	155,600	44%
Without children	100,600	28%
Common-law couples	47,880	13%
With children	14,940	4%
Without children	32,940	9%
One-parent families	52,215	15%

One-Parent Census Families

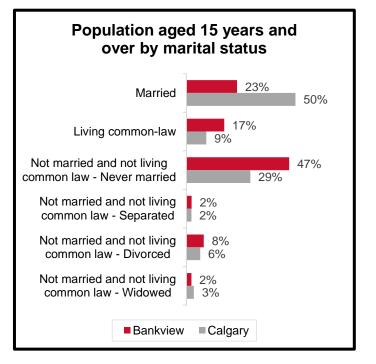
Bankview		
	Number	Per cent
One-parent families	180	17%
Women +	145	81%
Men +	35	19%



Marital Status

Bankview		
	Number	Per cent
Marital status for the total population aged 15 years and over	4,665	100%
Married/common-law	1,885	40%
Married	1,080	23%
Common-law	805	17%
Not living with spouse or common-law	2,780	60%
partner	2,100	0070
Never married	2,190	47%
Separated	110	2%
Divorced	370	8%
Widowed	105	2%

Calgary		
	Number	Per cent
One-parent families	52,215	15%
Women +	40,885	78%
Men +	11,330	22%
	11,550	22 /0



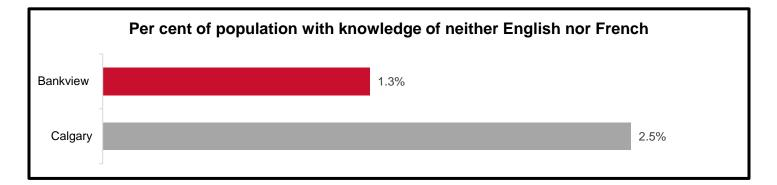
Calgary		
	Number	Per cent
Marital status for the total population aged 15 years and over	1,056,255	100%
Married/common-law	622,060	59%
Married	526,290	50%
Common-law	95,765	9%
Not living with spouse or common-law partner	434,195	41%
Never married	308,075	29%
Separated	23,715	2%
Divorced	66,355	6%
Widowed	36,045	3%

Languages

Knowledge of Official Languages

Bankview		
	Number	Per cent
Population in private households	5,125	100%
English only	4,490	88%
French only	10	0%
English and French	565	11%
Neither English nor French	65	1%

Calgary		
	Number	Per cent
Population in private households	1,291,790	100%
English only	1,173,250	91%
French only	885	0%
English and French	85,250	7%
Neither English nor French	32,400	3%



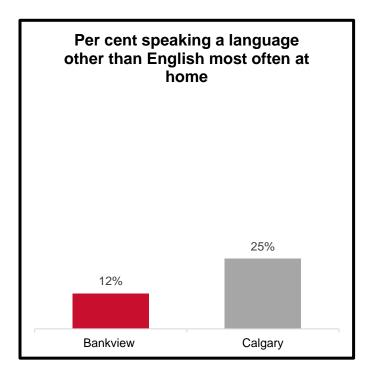
Languages Spoken Most Often at Home (Top 5)

Bankview		
	Number	Per cent
Population in private households	5,125	100%
English	4,485	88%
French	25	0%
Non-official language	495	10%
Spanish	55	1%
Tigrigna	55	1%
Amharic	50	1%
Mandarin	45	1%
Iranian Persian	35	1%
Multiple languages	120	2%

Calgary		
	Number	Per cent
Population in private households	1,291,790	100%
English	972,395	75%
French	6,105	0%
Non-official language	242,455	19%
Punjabi (Panjabi)	36,180	3%
Tagalog (Pilipino, Filipino)	27,200	2%
Cantonese	23,425	2%
Mandarin	21,500	2%
Spanish	18,050	1%
Multiple languages	70,840	5%

Mother Tongue (Top 5)

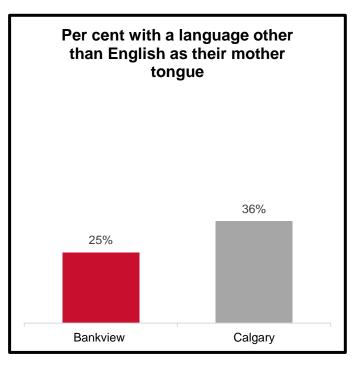
Bankview		
	Number	Per cent
Population in private households	5,125	100%
English	3,845	75%
French	75	1%
Non-official language	980	19%
Spanish	125	2%
Tigrigna	90	2%
Mandarin	75	1%
Amharic	70	1%
Iranian Persian	45	1%
Multiple responses	225	4%



Knowledge of Non-Official Languages (Top 5)

Bankview		
	Number	Per cent
Population in private households	5,125	100%
Spanish	255	5%
Amharic	130	3%
Mandarin	105	2%
Hindi	105	2%
Tigrigna	95	2%

Calgary		
	Number	Per cent
Population in private households	1,291,790	100%
English	826,010	64%
French	16,095	1%
Non-official language	382,405	30%
Punjabi (Panjabi)	43,720	3%
Tagalog (Pilipino, Filipino)	41,280	3%
Yue (Cantonese)	31,785	2%
Mandarin	31,135	2%
Spanish	29,600	2%
Multiple responses	67,280	5%



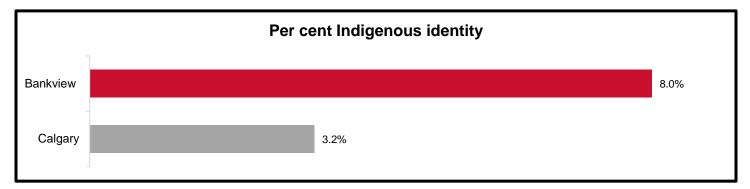
Calgary		
	Number	Per cent
Population in private households	1,291,790	100%
Tagalog (Pilipino, Filipino)	66,715	5%
Punjabi (Panjabi)	61,200	5%
Spanish	54,235	4%
Mandarin	45,330	4%
Hindi	42,160	3%

Indigenous Identity and Languages

Indigenous Identity

Bankview		
	Number	Per cent
Population in private households	5,120	100%
Indigenous identity	410	8%
Non-Indigenous identity	4,710	92%

Calgary		
	Number	Per cent
Population in private households	1,291,790	100%
Indigenous identity	41,350	3%
Non-Indigenous identity	1,250,435	97%



Indigenous Groups

Bankview		
	Number	Per cent
Indigenous identity population in private households	410	100%
First Nations (North American Indian)	210	51%
Metis	175	43%
Inuk (Inuit)	10	2%
Indigenous responses not included elsewhere	0	0%
Multiple Indigenous responses	10	2%

Knowledge of Indigenous Languages (Top 3)

Bankview		
	Number	Per cent
Population in private households with knowledge of an Indigenous language	25	100%

Calgary		
	Number	Per cent
Indigenous identity population in private households	41,350	100%
First Nations (North American Indian)	18,440	45%
Metis	20,855	50%
Inuk (Inuit)	430	1%
Indigenous responses not included elsewhere	765	2%
Multiple Indigenous responses	865	2%

Calgary		
	Number	Per cent
Population in private households with knowledge of an Indigenous language	1,595	100%
Blackfoot	455	29%
Cree, n.o.s.*	235	15%
Plains Cree	220	14%

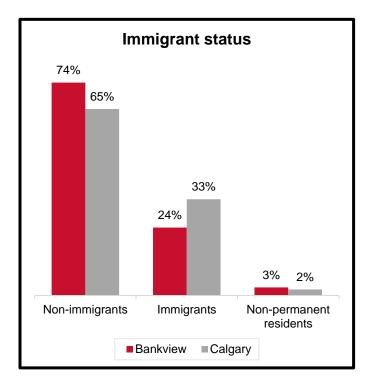
*n.o.s. = not otherwise specified.

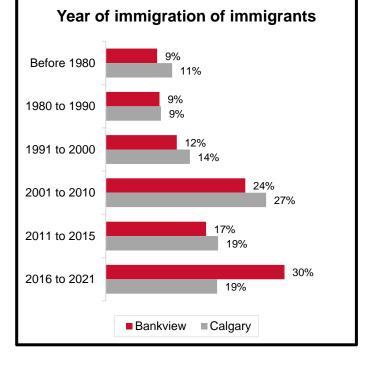
Immigration and Population Diversity

Immigrant Status and Year of Immigration

Bankview		
	Number	Per cent
Population in private households	5,120	100%
Non-immigrants	3,775	74%
Immigrants	1,205	24%
Before 1980	105	2%
1980 to 1990	110	2%
1991 to 2000	145	3%
2001 to 2010	285	6%
2011 to 2015	205	4%
2016 to 2021	365	7%
Non-permanent residents	145	3%

Calgary		
	Number	Per cent
Population in private households	1,291,790	100%
Non-immigrants	834,115	65%
Immigrants	430,645	33%
Before 1980	48,435	4%
1980 to 1990	40,330	3%
1991 to 2000	61,460	5%
2001 to 2010	117,055	9%
2011 to 2015	82,050	6%
2016 to 2021	81,315	6%
Non-permanent residents	27,030	2%





Citizenship

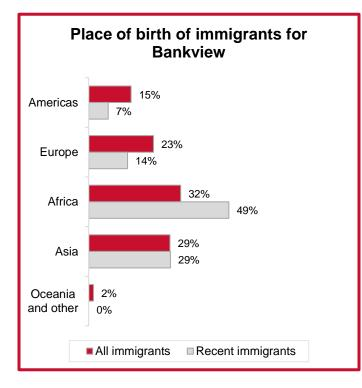
Bankview		
	Number	Per cent
Population in private households	5,120	100%
Canadian citizens	4,465	87%
Not Canadian citizens	655	13%

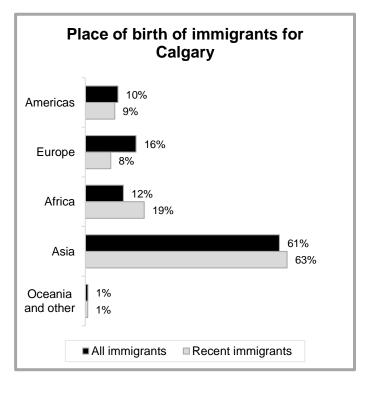
Calgary		
	Number	Per cent
Population in private households	1,291,790	100%
Canadian citizens	1,131,565	88%
Not Canadian citizens	160,230	12%

Continent and Country of Birth of Immigrants (Top 5 countries)

Bankview		
	Number	Per cent
Immigrant population in private households	1,205	100%
By continent		
Americas	180	15%
Europe	275	23%
Africa	390	32%
Asia	345	29%
Oceania and other	20	2%
By country		
Other places of birth in Africa	115	10%
Ethiopia	105	9%
United Kingdom	95	8%
India	75	6%
Eritrea	70	6%

Calgary		
	Number	Per cent
Immigrant population in private households	430,645	100%
By continent		
Americas	44,125	10%
Europe	68,745	16%
Africa	51,605	12%
Asia	262,700	61%
Oceania and other	3,470	1%
By country		
Philippines	65,430	15%
India	56,515	13%
China	36,240	8%
United Kingdom	21,375	5%
Pakistan	20,415	5%



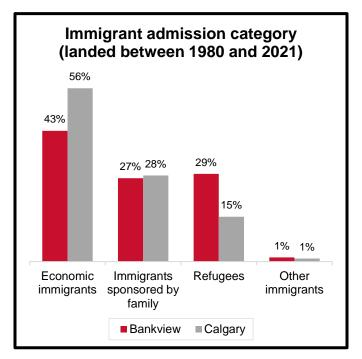


Continent and Country of Birth of Recent Immigrants (immigrated to Canada between 2016 and 2021)

Bankview		
	Number	Per cent
Recent immigrant population in private households	365	100%
By Continent		
Americas	25	7%
Europe	50	14%
Africa	180	49%
Asia	105	29%
Oceania and other	0	0%
By country		
Eritrea	55	15%
India	45	12%
Nigeria	40	11%
Other places of birth in Europe	35	10%
Ethiopia	30	8%

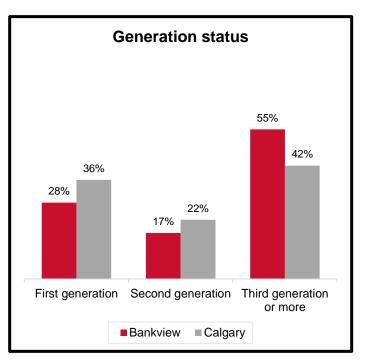
Immigrant Admission Category

Bankview		
	Number	Per cent
Immigrant population in private households who landed between 1980 and 2021	1,105	100%
Economic immigrants	470	43%
Immigrants sponsored by family	300	27%
Refugees	315	29%
Other immigrants	15	1%



Calgary		
	Number	Per cent
Recent immigrant		
population in private	81,315	100%
households		
By Continent		
Americas	7,550	9%
Europe	6,510	8%
Africa	15,065	19%
Asia	51,570	63%
Oceania and other	625	1%
By country		
Philippines	15,485	19%
India	14,065	17%
Nigeria	5,885	7%
China	5,515	7%
Syria	3,070	4%

Calgary		
	Number	Per cent
Immigrant population in private households who landed between 1980 and 2021	382,210	100%
Economic immigrants	215,420	56%
Immigrants sponsored by family	107,140	28%
Refugees	55,735	15%
Other immigrants	3,915	1%



The City of Calgary | P.O. Box 2100 Stn. M | Calgary, AB, Canada T2P 2M5 | calgary.ca

Generation Status

Bankview		
	Number	Per cent
Population in private households	5,120	100%
First generation	1,440	28%
Second generation	865	17%
Third generation or more	2,820	55%

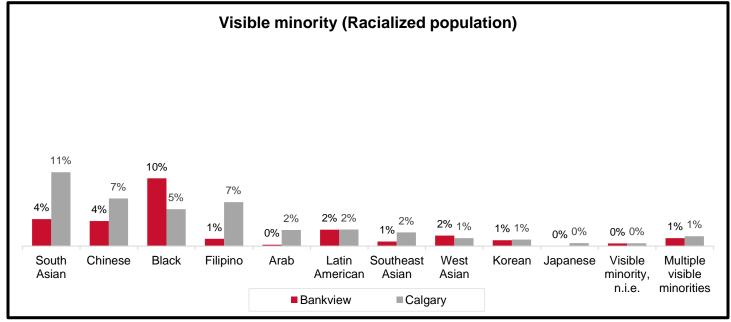
Visible Minority (Racialized Population)

Bankview		
	Number	Per cent
Population in private households	5,120	100%
Visible minority	1,340	26%
South Asian	205	4%
Chinese	190	4%
Black	515	10%
Filipino	55	1%
Arab	10	0%
Latin American	125	2%
Southeast Asian	35	1%
West Asian	80	2%
Korean	45	1%
Japanese	0	0%
Visible minority, n.i.e.*	20	0%
Multiple visible minorities	60	1%
Not a visible minority	3,785	74%

Calgary		
	Number	Per cent
Population in private households	1,291,790	100%
First generation	471,480	36%
Second generation	281,465	22%
Third generation or more	538,850	42%

Calgary		
	Number	Per cent
Population in private households	1,291,790	100%
Visible minority	534,700	41%
South Asian	141,660	11%
Chinese	91,415	7%
Black	70,675	5%
Filipino	84,215	7%
Arab	30,735	2%
Latin American	31,855	2%
Southeast Asian	26,400	2%
West Asian	15,150	1%
Korean	12,380	1%
Japanese	5,825	0%
Visible minority, n.i.e.*	5,445	0%
Multiple visible minorities	18,955	1%
Not a visible minority	757,095	59%

*n.i.e. = not included elsewhere.

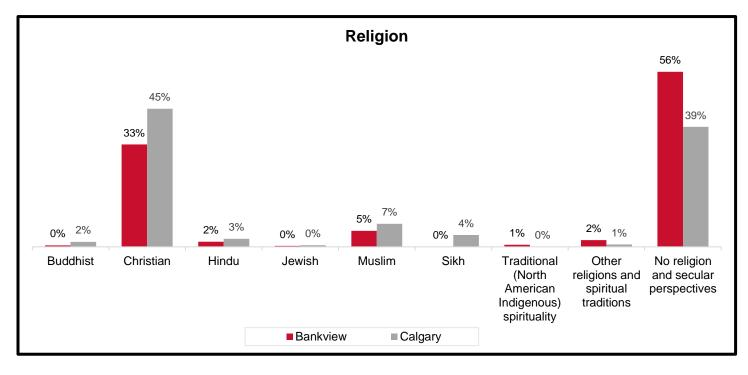


Note: Numbers and percentages may not always match the table and chart totals due to rounding.

Religion

Bankview		
	Number	Per cent
Total religion for the population in private households	5,120	100%
Buddhist	25	0%
Christian	1,690	33%
Hindu	85	2%
Jewish	15	0%
Muslim	265	5%
Sikh	0	0%
Traditional (North American Indigenous Spirituality)	35	1%
Other Religions & Spiritual Traditions	110	2%
No Religion & Secular Perspectives	2,890	56%

Calgary		
	Number	Per cent
Total religion for the		
population in private	1,291,790	100%
households		
Buddhist	20,855	2%
Christian	575,265	45%
Hindu	33,450	3%
Jewish	6,395	0%
Muslim	95,925	7%
Sikh	49,465	4%
Traditional (North American Indigenous Spirituality)	1,370	0%
Other Religions & Spiritual Traditions	9,700	1%
No Religion & Secular Perspectives	499,380	39%

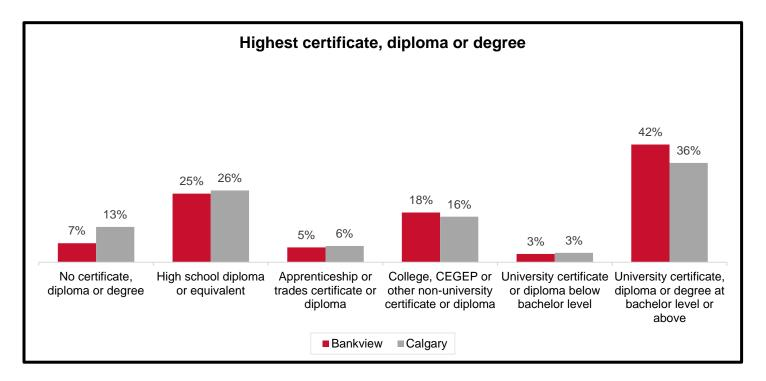


Education

Highest Certificate, Diploma, or Degree

Bankview		
	Number	Per cent
Population aged 15 years and over in private households	4,660	100%
No certificate, diploma or degree	320	7%
High school diploma or equivalent	1,150	25%
Post-secondary certificate, diploma or degree	3,195	69%
Apprenticeship or trades certificate or diploma	250	5%
College, <u>CEGEP</u> or other non-university certificate or diploma	835	18%
University certificate or diploma below bachelor level	140	3%
University certificate, diploma or degree at bachelor level or above	1,975	42%

Calgary		
	Number	Per cent
Population aged 15 years and over in private households	1,056,255	100%
No certificate, diploma or degree	134,565	13%
High school diploma or equivalent	273,145	26%
Post-secondary certificate, diploma or degree	648,540	61%
Apprenticeship or trades certificate or diploma	62,160	6%
College, CEGEP or other non-university certificate or diploma	172,910	16%
University certificate or diploma below bachelor level	36,020	3%
University certificate, diploma or degree at bachelor level or above	377,450	36%



Employment

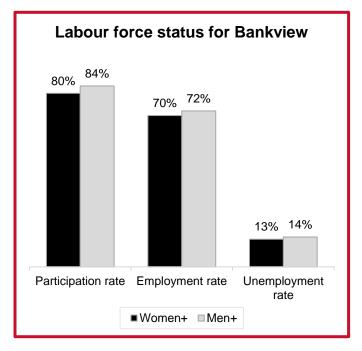
Labour Force Status and Employment Status

Bankview		
	Number	
Population aged 15 years and over in private households	4,660	
In the labour force	3,825	
Employed	3,310	
Self-Employed	540	
Unemployed	510	
Not in the labour force	840	
Labour force participation rate	82%	
Employment rate	71%	
Unemployment rate	13%	

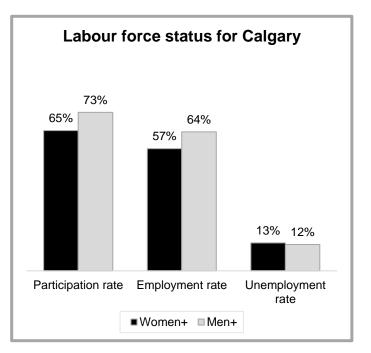
Calgary		
	Number	
Population aged 15 years and over in private households	1,056,255	
In the labour force	730,060	
Employed	638,655	
Self-Employed	108,765	
Unemployed	91,410	
Not in the labour force	326,185	
Labour force participation rate	69%	
Employment rate	61%	
Unemployment rate	13%	

Labour Force Status and Employment Status by Gender

Bankview		
	Men +	Women +
Population aged 15 years and over in private households	2,330	2,330
In the labour force	1,950	1,870
Employed	1,680	1,630
Self-Employed	330	210
Unemployed	270	240
Not in the labour force	380	460
Labour force participation rate	84%	80%
Employment rate	72%	70%
Unemployment rate	14%	13%



Calgary				
	Men +	Women +		
Population aged 15 years and over in	521,190	535,065		
private households				
In the labour force	382,310	347,755		
Employed	335,660	302,990		
Self-Employed	66,635	42,135		
Unemployed	46,650	44,760		
Not in the labour force	138,880	187,310		
Labour force participation rate	73%	65%		
Employment rate	64%	57%		
Unemployment rate	12%	13%		



Labour Force by Industry (Top 5)

Bankview			
	Number	Per cent	
In the labour force	3,825	100%	
By industry			
Professional, scientific and technical services	585	16%	
Health care and social assistance	455	12%	
Retail trade	335	9%	
Accommodation and food services	315	8%	
Construction	290	8%	

Calgary			
	Number	Per cent	
In the labour force	730,060	100%	
By industry			
Health care and social assistance	90,905	13%	
Professional, scientific and technical services	83,965	12%	
Retail trade	80,115	11%	
Construction	58,805	8%	
Transportation and warehousing	46,845	7%	

Labour Force by Occupation (Top 5)

Bankview		
	Number	Per cent
In the labour force	3,825	100%
By occupation		
Sales and service	1,000	27%
occupations	1,000	2170
Business, finance and		
administration	770	21%
occupations		
Trades, transport and		
equipment operators and	455	12%
related occupations		
Occupations in education,		
law and social, community	450	12%
and government services		
Natural and applied		
sciences and related	390	10%
occupations	000	1070
0000000115		

Calgary		
	Number	Per cent
In the labour force	730,060	100%
By occupation		
Sales and service occupations	175,300	25%
Business, finance and administration occupations	135,310	19%
Trades, transport and equipment operators and related occupations	115,655	16%
Natural and applied sciences and related occupations	83,400	12%
Occupations in education, law and social, community and government services	77,120	11%

Income

Median Household and Individual Income Before Tax in 2020

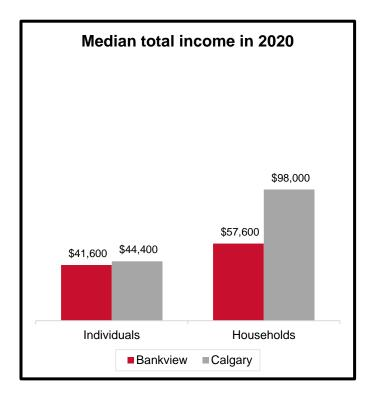
Bankview		
	Number	
Median income of population aged 15 years and over	\$41,600	
Men +	\$43,600	
Women +	\$40,000	
Median household income of private households	\$57,600	


Calgary		
	Number	
Median income of population aged 15 years and over	\$44,400	
Men +	\$50,400	
Women +	\$39,600	
Median household income of private households	\$98,000	

Total Household Income Groups in 2020 for Private Households

Bankview				
	Number Per cent			
Private households	3,205	100%		
Under \$20,000	210	7%		
\$20,000 to \$39,999	865	27%		
\$40,000 to \$59,999	625	20%		
\$60,000 to \$79,999	415	13%		
\$80,000 to \$99,999	310	10%		
\$100,000 to \$124,999	240	7%		
\$125,000 to \$149,999	120	4%		
\$150,000 to \$199,999	200	6%		
\$200,000 and over	215	7%		

Calgary		
	Number	Per cent
Private households	502,315	100%
Under \$20,000	18,205	4%
\$20,000 to \$39,999	54,830	11%
\$40,000 to \$59,999	61,705	12%
\$60,000 to \$79,999	63,385	13%
\$80,000 to \$99,999	58,290	12%
\$100,000 to \$124,999	61,795	12%
\$125,000 to \$149,999	47,205	9%
\$150,000 to \$199,999	61,430	12%
\$200,000 and over	75,475	15%





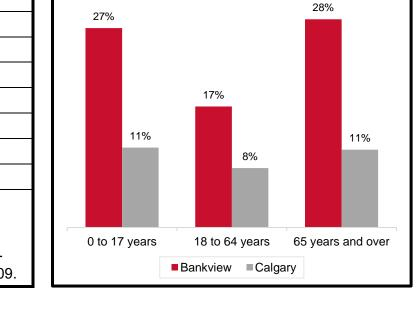
Low Income in 2020 by Age

Bankview			
	Number	Number in low income	Per cent in low income
Population in private households to whom low- income concepts are applicable	5,125	945	18%
0 to 17 years	515	140	27%
18 to 64 years	4,235	700	17%
65 years and over	375	105	28%

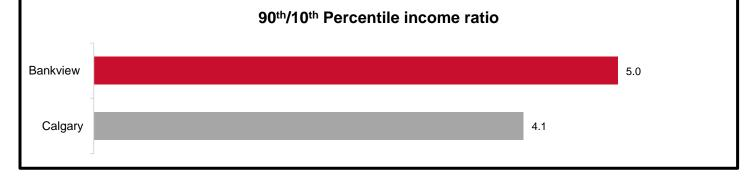
Calgary			
	Number	Number in low income	Per cent in low income
Population in private households to whom low- income concepts are applicable	1,291,795	116,155	9%
0 to 17 years	280,110	30,465	11%
18 to 64 years	844,415	68,030	8%
65 years and over	167,265	17,665	11%

Low-income measure after tax (LIM-AT) threshold for private households, 2020		
	After-tax income	
1 person	\$26,503	
2 persons	\$37,480	
3 persons	\$45,904	
4 persons	\$53,005	
5 persons	\$59,261	
6 persons	\$64,918	
7 persons	\$70,119	
To calculate the LIM-AT threshold for other household sizes, multiply the value for a one- person household by the square root of the desired household size. For example, for a 9- persons household: ($$26,503$) X ($\sqrt{9}$) = \$79,509.		





Prevalence of low income by age group (LIM-AT)

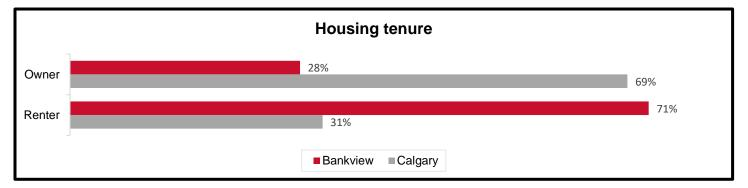


Housing and Mobility

Housing Tenure

Bankview		
	Number	Per cent
Private households	3,205	100%
Owner households	910	28%
Renter households	2,290	71%

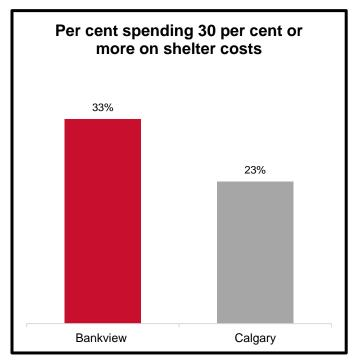
Calgary		
	Number	Per cent
Private households	502,315	100%
Owner households	345,695	69%
Renter households	156,615	31%

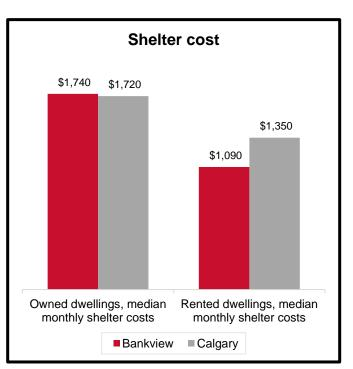


Housing Affordability (shelter-cost-to-income ratio)

Bankview		
	Number	Per cent
Private households with income	3,180	100%
Households spending less than 30% of total income on shelter	2,135	67%
Households spending 30% or more of total income on shelter	1,050	33%

Calgary		
	Number	Per cent
Private households with income	499,860	100%
Households spending less than 30% of total income on shelter	385,390	77%
Households spending 30% or more of total income on shelter	114,475	23%





The City of Calgary | P.O. Box 2100 Stn. M | Calgary, AB, Canada T2P 2M5 | calgary.ca

Housing Affordability for Renter and Owner Households

Bankview		
	Owner	Renter
Private households		
with total income	915	2,290
greater than zero		
Per cent households		
with income spending	24%	37%
30% or more total		
income on shelter		
Median monthly	\$1,740	\$1,090
shelter costs	ψ1,1 το	
Per cent with	79%	_
mortgage	1070	
Per cent in subsidized	_	10%
housing		1070

Calgary		
	Owner	Renter
Private households		
with total income	345,685	156,620
greater than zero		
Per cent households with income spending 30% or more total income on shelter	18%	34%
Median monthly shelter costs	\$1,720	\$1,350
Per cent with mortgage	65%	-
Per cent in subsidized housing	-	9%

Dwelling Condition

Bankview		
	Number	Per cent
Occupied private dwellings	3,205	100%
Regular maintenance or minor repairs needed	2,965	93%
Major repairs needed	235	7%

Housing Suitability

Bankview		
	Number	Per cent
Private households	3,205	100%
Suitable	3,055	95%
Not suitable	150	5%

Dwellings by Period of Construction

Bankview		
	Number	Per cent
Occupied private dwellings	3,205	100%
1960 or before	655	20%
1961 to 1980	1,355	42%
1981 to 1990	415	13%
1991 to 2000	295	9%
2001 to 2010	290	9%
2011 to 2015	90	3%
2016 to 2021	100	3%

Calgary		
	Number	Per cent
Occupied private dwellings	502,315	100%
Regular maintenance or minor repairs needed	479,535	95%
Major repairs needed	22,780	5%

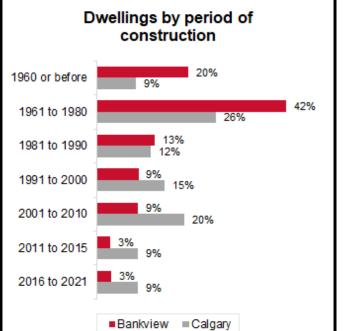
Calgary		
	Number	Per cent
Private households	502,315	100%
Suitable	476,800	95%
Not suitable	25,510	5%

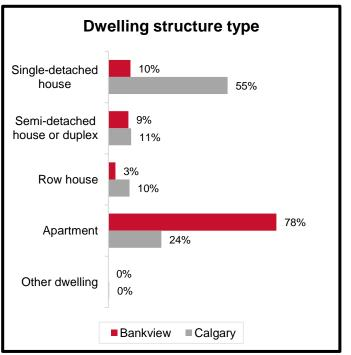
Calgary		
	Number	Per cent
Occupied private dwellings	502,315	100%
1960 or before	43,855	9%
1961 to 1980	133,040	26%
1981 to 1990	59,780	12%
1991 to 2000	75,690	15%
2001 to 2010	98,050	20%
2011 to 2015	45,850	9%
2016 to 2021	46,050	9%

Dwellings by Structure Type

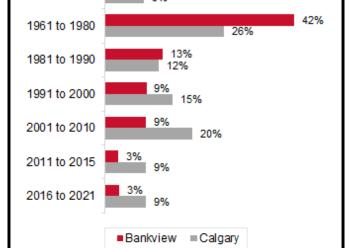
Bankview		
	Number	Per cent
Occupied private dwellings	3,200	100%
Single-detached house	325	10%
Semi-detached house	50	2%
Row house	105	3%
Apartment or flat in a duplex	245	8%
Apartment in a building that less than 5 storeys	2,210	69%
Apartment in a building that has more than 5 storeys	270	8%
Other single-attached house	0	0%
Movable dwelling	0	0%

Calgary		
	Number	Per cent
Occupied private dwellings	502,315	100%
Single-detached house	276,050	55%
Semi-detached house	32,265	6%
Row house	48,865	10%
Apartment or flat in a duplex	20,500	4%
Apartment in a building that less than 5 storeys	81,880	16%
Apartment in a building that has more than 5 storeys	40,700	8%
Other single-attached house	210	0%
Movable dwelling	1,850	0%



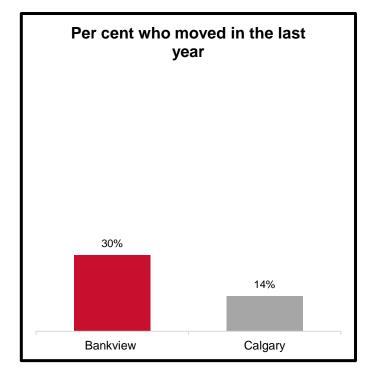


Note: Numbers and percentages may not always match the table and chart totals due to rounding.



Mobility Status 1 year Ago

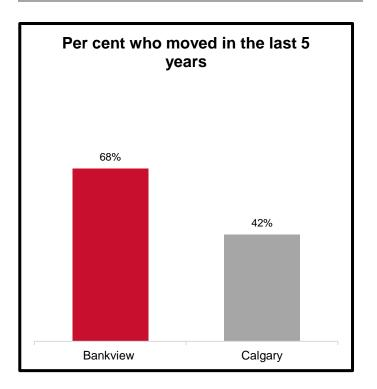
Bankview		
	Number	Per cent
Population aged 1		
year and over in	5,080	100%
private households		
Non-movers	3,555	70%
Movers	1,520	30%
Non-migrants	1,165	23%
Migrants	360	7%
Internal migrants	260	5%
External migrants	95	2%



Mobility Status 5 Years Ago

Bankview		
	Number	Per cent
Population aged 5 years and over in private households	4,890	100%
Non-movers	1,570	32%
Movers	3,320	68%
Non-migrants	2,125	43%
Migrants	1,195	24%
Internal migrants	820	17%
External migrants	375	8%

Calgary				
Number Per cent				
Population aged 1 year and over in private households	1,277,855	100%		
Non-movers	1,101,985	86%		
Movers	175,870	14%		
Non-migrants	132,945	10%		
Migrants	42,925	3%		
Internal migrants	29,285	2%		
External migrants	13,640	1%		



Calgary			
Number Per cent			
Population aged 5 years and over in private households	1,217,995	100%	
Non-movers	707,190	58%	
Movers	510,805	42%	
Non-migrants	333,555	27%	
Migrants	177,245	15%	
Internal migrants	103,855	9%	
External migrants	73,395	6%	

Transportation to Work

Mode of Transportation to Work

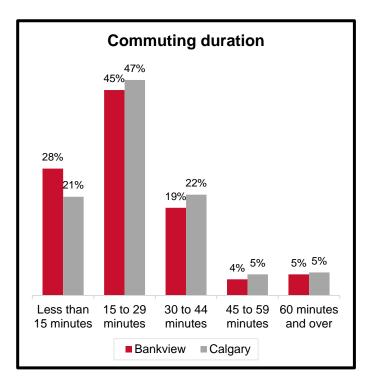
Bankview		
	Number	Per cent
Employed labour force aged 15 years and over in private households	2,280	100%
Driver – car, truck or van	1,550	68%
Passenger – car, truck or van	120	5%
Public transit	270	12%
Walked	205	9%
Bicycle	60	3%
Other methods	65	3%

Mode of transportation to work		
Car, truck, van as a driver	68% 77%	
Car, truck, van as a passenger	5% 6%	
Public transit	12% 9%	
Walked	9% 4%	
Bicycle	3% 1%	
Other method	3% 3%	
[■Bankview ■Calgary	

Comm	utina	Duration
0011111	uung	Durution

Bankview		
	Number	Per cent
Employed labour force aged 15 years and over in private households	2,280	100%
Less than 15 minutes	630	28%
15 to 29 minutes	1,020	45%
30 to 44 minutes	435	19%
45 to 59 minutes	80	4%
60 minutes and over	105	5%

Calgary		
	Number	Per cent
Employed labour force aged 15 years and over in private households	454,175	100%
Driver – car, truck or van	350,775	77%
Passenger – car, truck or van	27,315	6%
Public transit	39,900	9%
Walked	19,200	4%
Bicycle	3,955	1%
Other methods	13,035	3%

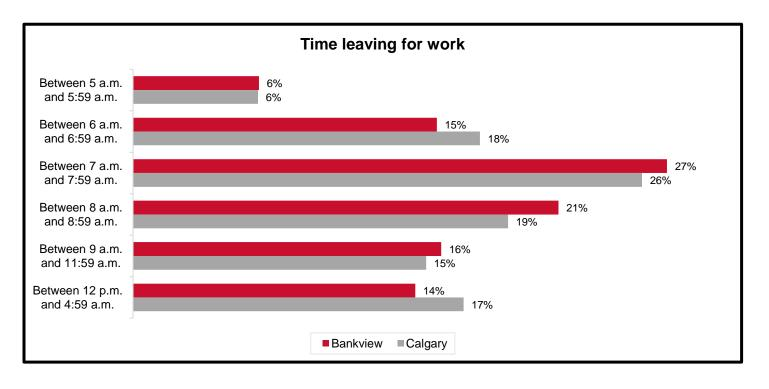


Calgary		
	Number	Per cent
Employed labour force aged 15 years and over in private households	454,175	100%
Less than 15 minutes	97,610	21%
15 to 29 minutes	213,155	47%
30 to 44 minutes	99,695	22%
45 to 59 minutes	20,845	5%
60 minutes and over	22,870	5%

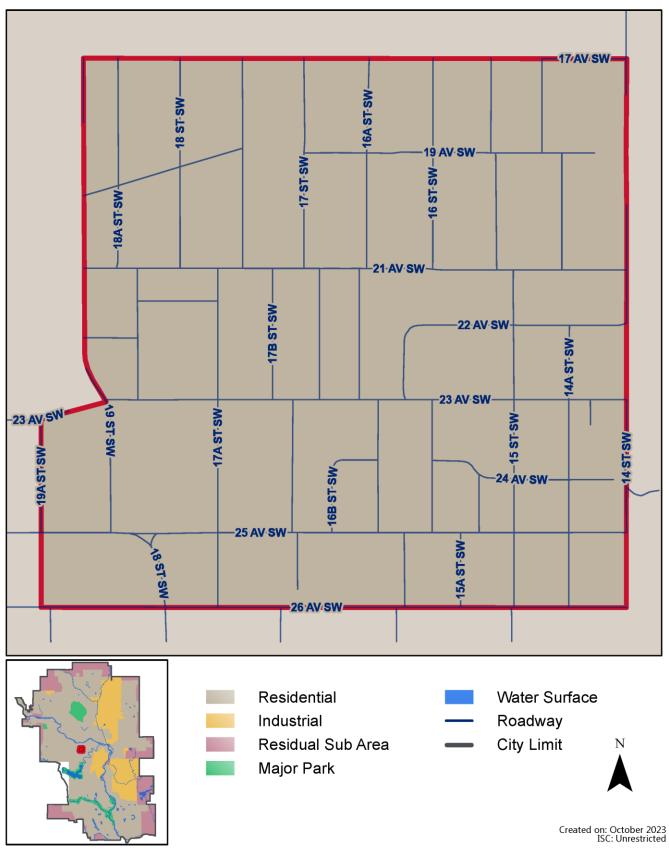
Time Leaving for Work

Bankvi	ew	
	Number	Per cent
Employed labour force aged 15 years and over in private households	2,280	100%
Between 5 a.m. and 5:59 a.m.	145	6%
Between 6 a.m. and 6:59 a.m.	350	15%
Between 7 a.m. and 7:59 a.m.	615	27%
Between 8 a.m. and 8:59 a.m.	490	21%
Between 9 a.m. and 11:59 a.m.	355	16%
Between 12 p.m. and 4:59 a.m.	325	14%

Calgary		
	Number	Per cent
Employed labour force aged 15 years and over in private households	454,175	100%
Between 5 a.m. and 5:59 a.m.	28,655	6%
Between 6 a.m. and 6:59 a.m.	79,595	18%
Between 7 a.m. and 7:59 a.m.	116,780	26%
Between 8 a.m. and 8:59 a.m.	86,045	19%
Between 9 a.m. and 11:59 a.m.	67,245	15%
Between 12 p.m. and 4:59 a.m.	75,855	17%



BANKVIEW



Glossary

The definitions in this glossary are adapted from the 2021 Statistics Canada Census Dictionary (<u>98-301-X</u>).

Adjusted after-tax income	Refers to after-tax income of the statistical unit that is adjusted for economies of scale. The adjustment factor, also known as the equivalence scale, is the square root of the number of persons in the statistical unit. The adjusted after-tax income is calculated by dividing the after-tax income by this adjustment factor. The adjustment made to income addresses the fact that individuals living together can share resources and the marginal increase in need decreases as the number of individuals sharing resources increases. For the 2021 Census, the reference period for income data is the 2020 calendar year, unless otherwise specified.
Admission category	Refers to the name of the immigration program or group of programs under which an immigrant has been granted for the first time the right to live in Canada permanently by immigration authorities.
	 Economic immigrant includes immigrants who have been selected for their ability to contribute to Canada's economy through their ability to meet labour market needs, to own and manage or to build a business, to make a substantial investment, to create their own employment or to meet specific provincial or territorial labour market needs. Immigrant sponsored by family includes immigrants who were sponsored by a Canadian citizen or permanent resident and were granted permanent resident status on the basis of their relationship either as the spouse, partner, parent, grand-parent, child or other relative of this sponsor. The terms "family class" or "family reunification" are sometimes used to refer to this category. Refugee includes immigrants who were granted permanent resident status on the basis of a well-founded fear of returning to their home country. This category includes persons who had a well-founded fear of persecution for reasons of race, religion, nationality, membership in particular social group or for political opinion (Geneva Convention refugees) as well as persons who had been seriously and personally affected by civil war or armed conflict or have suffered a massive violation of human rights. Some refugees were in Canada when they applied for refugee protection for themselves and their family members (either with them in Canada or abroad). Others were abroad and were referred for resettlement to Canada by the United Nations Refugee Agency, another designated referral organization or private sponsors. Other immigrant includes immigrants who were granted permanent resident status under a program that does not fall under the economic immigrants, the immigrants sponsored by family or the refugee categories.
Age	Refers to the age of a person (or subject) of interest at last birthday (or relative to a specified, well-defined reference date).
Calgary	Refers to the Calgary census subdivision (CSD), as defined by Statistics Canada. Equivalent to the Calgary city limit.
Census family	 Refers to a married couple and the children, if any, of either and/or both spouses; a couple living common law and the children, if any, of either and/or both partners; or a parent of any marital status in a one-parent family with at least one child living in the same dwelling and that child or those children. All members of a particular census family live in the same dwelling. Children may be biological or adopted children regardless of their age or marital status
	as long as they live in the dwelling and do not have their own married spouse, common-law partner or child living in the dwelling. Grandchildren living with their grandparent(s) but with no parents present also constitute a census family.

Census reference day	The date to which respondents refer when answering the questions. The 2021 Census reference day was May 11, 2021.
Citizenship	Refers to the country where the person has citizenship. A person may have more than one citizenship. A person may be stateless, that is, they may have no citizenship. Citizenship can be by birth or naturalization.
	 Canadian citizen includes persons who are citizens of Canada only and persons who are citizens of Canada and at least one other country. Not a Canadian citizen refers to persons who are not citizens of Canada. They may be citizens of one or more other countries. Persons who are stateless are included in this category.
Community	Refers to the Calgary Community District boundaries. Community boundaries delineate where a specific community physically begins or ends within Calgary. For the 2021 Census of Canada, community boundaries from 2021 were used. A full list of communities and their boundaries can be found on the <u>Calgary Open Data Catalogue</u> .
Dwelling	Refers to a set of living quarters.
	 Collective dwelling refers to a dwelling of a commercial, institutional, or communal nature in which a person or group of persons reside or could reside. It must provide care or services or have certain common facilities, such as a kitchen or bathroom, which are shared by the occupants. Examples include lodging or rooming houses, hotels, motels, tourist establishments, nursing homes, residences for senior citizens, hospitals, staff residences, military bases, work camps, correctional facilities and group homes. Private dwelling refers to a separate set of living quarters with a private entrance either from outside the building or from a common hall, lobby, vestibule, or stairway inside the building. The entrance to the dwelling must be one that can be used without passing through the living quarters of some other person or group of persons.
Dwelling condition	Refers to the dwelling's need of repairs. This does not include desirable remodelling or additions.
	 Regular maintenance needed includes dwellings where only regular maintenance such as painting, or furnace cleaning is needed. Minor repairs needed includes dwellings needing only minor repairs such as dwellings with missing or loose floor tiles, bricks or shingles or defective steps, railing or siding. Major repairs needed includes dwellings needing major repairs such as dwellings with defective plumbing or electrical wiring and dwellings needing structural repairs to walls, floors, or ceilings.

Dwelling structure type	Refers to a set of living quarters in which a person or a group of persons reside or could reside.
	Structure types include:
	 Single-detached house: A single dwelling not attached to any other dwelling or structure (except its own garage or shed). A single-detached house has open space on all sides, and no dwellings either above it or below it. Semi-detached house: One of two dwellings attached side by side (or back-to-back) to each other, but not attached to any other dwelling or structure (except its own garage or shed). A semi-detached dwelling has no dwellings either above or below it, and the two units have open space on all sides. Apartment or flat in a duplex: One of two dwellings located one above the other. Duplexes could be attached to triplexes, other duplexes, or other non-residential structures (e.g., a store). Row house: One of three or more dwellings joined side by side (or occasionally side to back), such as a townhouse or garden home, but not having any other dwellings either above or below. Apartment, less than five storeys: A dwelling unit attached to other dwelling units, commercial units or other non-residential space in a building that has fewer than five storeys. Apartment, five or more storeys: A dwelling unit in a high-rise apartment building that has five or more storeys. Also included are apartments in a building with five or more storeys where the first floor or second floor is commercial establishments. Other single-attached house: A single dwelling that is attached to another building and that does not fall into any of the other categories, such as a single dwelling attached to a non-residential structure (e.g., a store or church) or occasionally to another residential structure (e.g., an apartment building). Other dwelling: A single dwelling designed and constructed to be transported on its own chassis and capable of being moved to a new location on short notice. It may be placed temporarily on a foundation such as blocks, posts or a prepared pad and may be covered by a skirt.
Employment status	Refers to the employment status of a person during the period of Sunday, May 2 to Saturday, May 8, 2021.
	 Employed: A person who did any work at all at a job or business, that is, paid work in the context of an employer-employee relationship, or self-employment. This also includes persons who did unpaid family work, which is defined as unpaid work contributing directly to the operation of a farm, business or professional practice owned and operated by a related member of the same household. Also includes those who had a job but were not at work due to factors such as their own illness or disability, personal or family responsibilities, vacation or a labour dispute. This category excludes persons not at work because they were on layoff or between casual jobs, and those who did not then have a job (even if they had a job to start at a future date). Unemployed: A person who was without paid work or without self-employment work and was available for work. An unemployed person either: had actively looked for paid work in the past four weeks; was on temporary lay-off and expected to return to his or her job; or had definite arrangements to start a new job in four weeks or less. Previously, in other census cycles, early enumeration was conducted in remote, isolated parts of the provinces and territories in the months leading up to the May enumeration. Due to COVID-19, there was no early enumeration for the 2021 Census. Collection procedures–especially in collective dwellings and remote, northern, First Nations, Inuit and Métis communities–were redesigned to ensure the census was conducted in the best possible way, using a safe and secure approach.

Employment rate	Refers to the number of persons employed in the week of Sunday, May 2 to Saturday, May 8, 2021, expressed as a percentage of the total population aged 15 years and over.
Generation status	Refers to whether or not a person's parents were born in Canada.
	 First generation refers to a person who was born outside Canada. For the most part, these are people who are now, or once were, immigrants to Canada. Second generation refers to a person who was born in Canada with at least one parent born outside Canada. For the most part, these are the children of immigrants. Third generation or more refers to a person who was born in Canada with both parents born in Canada.
Gender	Refers to an individual's personal and social identity as a man, woman, or non-binary person (a person who is not exclusively a man or a woman).
	A person's gender may differ from their sex at birth, and from what is indicated on their current identification or legal documents such as their birth certificate, passport, or driver's licence. A person's gender may change over time.
	Statistics Canada collected data about transgender and non-binary populations for the first time on the 2021 Census. The category "Men+" includes men (and/or boys), as well as some non-binary persons. The category "Women+" also includes women (and/or girls), as well as some non-binary persons.
Highest certificate, diploma or	Refers to the highest level of education that a person has successfully completed and is derived from the educational qualifications questions, which asked for all certificates, diplomas, and degrees to be reported.
degree completed	CEGEP is an acronym from the French term Collège d'enseignement general et professionnel, which means General and professional teaching college. In Quebec, it's a public school that provides the first level of post-secondary education.
Household	Refers to a person or group of persons who occupy the same dwelling and do not have a usual place of residence elsewhere in Canada or abroad. The dwelling may be either a collective dwelling or a private dwelling. The household may consist of a family group such as a census family, of two or more families sharing a dwelling, of a group of unrelated persons or of a person living alone. Household members who are temporarily absent on reference day are considered part of their usual household.
Household income	Refers to the sum of the total income of all household members during 2020.
Household size	Refers to the number of persons in a private household.
Housing affordability (shelter-cost- to-income ratio)	Refers to the proportion of average total household income which is spent on shelter costs. Shelter costs for owner households include, where applicable, mortgage payments, property taxes and condominium fees, along with the costs of electricity, heat, water, and other municipal services. For renter households, shelter costs include, where applicable, the rent and the costs of electricity, heat, water, and other municipal services.
Housing suitability	Refers to whether a dwelling has enough bedrooms for the size and composition of the household (taking into consideration age, sex, and relationship among household members) based on the National Occupancy Standard (NOS) that was developed by Canada Mortgage and Housing Corporation. A household is deemed to be living in suitable accommodation if its dwelling has enough bedrooms, as calculated using the NOS.

Housing tenure Refers to whether a household rents or owns their private dwelling. • Owner refers to a household where some member of the household owns their dwelling, even if it is still being paid for. • Renter refers to a household where no member of the household owns their dwelling, even if it is still being paid for. Immigrant status • Immigrant refers to persons who are, or who have ever been, landed immigrants or permanent residents. Such persons have been granted the right to live in Canada permanent residents. Such persons who are immigrants who landed in Canada permanent residents of persons who are canadian citizens by birth. • Non-immigrant refers to persons who are Canadian citizens by birth. • Non-immigrant refers to persons who are canadian citizens by birth. • Non-immigrant refers to persons who are canadian citizens by birth. • Non-permanent resident refers to persons from another country with a usual place of residence in Canada and who have a work or study permit or who have claimed refugee status (asylum claimants). • Vera or immigration refers to the year in which the immigrant first obtained their landed immigrant or permanent resident status. Income Inequality One measure of income inequality is the P90/P10 ratio. It is the ratio of the 90 th and the 10 th percentile of the adjusted household after-taxi. income. The 90 th percentile means 90 th of the population has income that falls below this threshold. Income Ineference year Refers to whether the person identified with the Indigenous peoples of Canada. This includes those who report being Registered or Treaty Indians (that is, registered under		
 Owner reters to a household where some member of the household owns their dwelling, even if it is still being paid for. Renter refers to a household where no member of the household owns their dwelling. The dwelling is considered to be rented even if no cash rent is paid. Immigrant serves to a household where no member of the household owns their dwelling. The dwelling is considered to be rented even if no cash rent is paid. Immigrant refers to persons who are, or who have ever been, landed immigrants or permanent residents. Such persons have been granted the right to live in Canada permanently by immigration authorities. Immigrants who landed in Canada between January 1, 2016 and May 11, 2021. Recent immigrant refers to persons who are Canadian citizens by birth. Non-mimigrant refers to persons who are canadian citizens by birth. Non-permanent resident refers to persons from another country with a usual place of residence in Canada and who have a work or study permit or who have claimed refugee status (asylum claimants). Year of immigration refers to the year in which the immigrant first obtained their landed immigrant or permanent resident status. Income reference year is the calendar year prior to the got[®] and the 10[®] percentile of the adjusted household after-tax income. The 90[®] percentile means 90% of the population has income that falls below this threshold. Income reference year is the calendar year prior to the <u>census reference day.</u> For the 2021 Census, the income reference year is the calendar year prior to the <u>census reference day.</u> For the 2021 Census, the income reference year was January 1 to December 31, 2020. Indigenous income reference year is the calendar year prior to the <u>census reference day.</u> For the 2021 Census, the income reference year is includen studies. Indigenous peoples) are defined in the Constitution Act, 1982, Section 35 (2) as in	-	Refers to whether a household rents or owns their private dwelling.
Renter refers to a household where no member of the household owns their dwelling. The dwelling is considered to be rented even if no cash rent is paid. Immigrant refers to persons who are, or who have ever been, landed immigrants or permanent residents. Such persons have been granted the right to live in Canada permanent residents. Such persons have been granted the right to live in Canada permanent residents. Such persons have been granted the right to live in Canada between January 1, 2016 and May 11, 2021. Non-permanent resident refers to persons who are canadian citizens by birth. Non-permanent resident refers to persons from another country with a usual place of residence in Canada and who have a work or study permit or who have claimed refugee status (asylum claimants). Year of immigration refers to the year in which the immigrant first obtained their landed immigrant or permanent resident status. One measure of income inequality is the P90/P10 ratio. It is the ratio of the 90° and the 10° percentile of the adjusted household after-tax income. The 90° percentile means 90% of the population has income that falls below this threshold. Income reference year is the calendar year prior to the census reference day. For the 2021 Census, the income reference year rais during in a First Nations (North American Indian), Métis and/or Inuk (Inuit), and/or those who identify as First Nations (North American Indian), Métis and/or Inuk (Inuit), and/or those who teport being Registered or Treaty Indians (Inta is, registered under the Indian Act of Canada, and/or those who have ave how how have nebership in a First Nation or Indian band. Aboriginal peoples of Canada (referred to here as Indigenous peoples) are defined in the Constitution Act, 1982, Section 35 (2) as including the Indian, Inuit and Métis peoples of Canada. Industry Refers to whether the person can conduct a conversation in a language other than English or French. For a child who has not yet learned to speak, this incl	lenure	
Immigrant status • Immigrant refers to persons who are, or who have ever been, landed immigrants or permanent residents. Such persons have been granted the right to live in Canada permanently by immigration authorities. Immigrants who have obtained Canadian citizenship by naturalization are included in this category. • Recent Immigrant refers to persons who are immigrants who landed in Canada between January 1, 2016 and May 11, 2021. • Non-immigrant refers to persons who are Canadian citizens by birth. • Non-permanent resident refers to persons from another country with a usual place of residence in Canada and who have a work or study permit or who have claimed refugee status (asylum claimants). • Year of immigrant or permanent resident status. Income Inequality One measure of income inequality is the P90/P10 ratio. It is the ratio of the 90° and the 10° percentile of the adjusted household after-tax income. The 90° percentile means 90% of the populaton has income that falls below this threshold. Income Inequality Refers to the year to which respondents refer when answering income-related questions. The census income reference year is the calendar year prior to the census reference day. For the 2021 Census, the income reference year was January 1 to December 31, 2020. Indigenous identity Refers to whether the person identified with the Indigenous peoples of Canada. This includes those who identify as First Nations (North American Indian), Métis and/or Inuk (Inuit), and/or those who report being Registered or Treaty Indians (that is, registered under the Indian Act of Canada), and/or those who have membership in a First Nation or Indian band. Aboriginal peoples of Canada		• Renter refers to a household where no member of the household owns their dwelling.
status permanent residents Such persons have been granted the right to live in Canada permanently by immigration authorities. Immigrants who have obtained Canadian citizenship by naturalization are included in this category. • Recent immigrant refers to persons who are immigrants who landed in Canada between January 1, 2016 and May 11, 2021. • Non-immigrant refers to persons who are Canadian citizens by birth. • Non-permanent resident refers to persons from another country with a usual place of residence in Canada and who have a work or study permit or who have claimed refugee status (asylum claimants). • Year of immigration refers to the year in which the immigrant first obtained their landed immigrant or permanent resident status. Income Inequality One measure of income inequality is the P90/P10 ratio. It is the ratio of the 90 th and the 10 th percentile of the adjusted household after-tax income. The 90 th percentile means 90% of the population has income that falls below this threshold. The 10 th percentile means 10 th of the population has income that falls below this threshold. Income reference year Refers to the year to which respondents refer when answering income-related questions. The census income reference year us alauary 1 to December 31, 2020. Indigenous identity as first Nations (North American Indian). Métis and/or Inuk (Inuit), and/or those who report being Registered or Treaty Indians (that is, registered under the Indian Act of Canada), and/or those who have embership in a First Nation or Indian band. Aboriginal peoples of Canada. (referred to here as Indigenous peoples) are defined in the Constitution Ac		· ·
Inequality10th percentile of the adjusted household after-tax income. The 90th percentile means 90% of the population has income that falls below this threshold. The 10th percentile means 10% of the population has income that falls below this threshold.Income reference yearRefers to the year to which respondents refer when answering income-related questions. The census income reference year is the calendar year prior to the census reference day. For the 2021 Census, the income reference year was January 1 to December 31, 2020.Indigenous identityRefers to whether the person identified with the Indigenous peoples of Canada. This includes those who identify as First Nations (North American Indian), Métis and/or Inuk (Inuit), and/or those who report being Registered or Treaty Indians (that is, registered under the Indian Act of Canada), and/or those who have membership in a First Nation or Indian band. Aboriginal peoples of Canada (referred to here as Indigenous peoples) are defined in the Constitution Act, 1982, Section 35 (2) as including the Indian, Inuit and Métis peoples of Canada.IndustryRefers to the general nature of the business carried out in the establishment where the person worked. The industry data are produced according to the North American Industry Classification System (NAICS).Knowledge of non-official languagesRefers to whether the person can conduct a conversation in a language other than English or French. For a child who has not yet learned to speak, this includes languages that the child is learning to speak at home. The number of languages that can be reported may vary between Census surveys, depending on the objectives of the survey.Knowledge of official languagesRefers to whether the person can conduct a conversation in English only, French only, in<	-	 permanent residents. Such persons have been granted the right to live in Canada permanently by immigration authorities. Immigrants who have obtained Canadian citizenship by naturalization are included in this category. Recent immigrant refers to persons who are immigrants who landed in Canada between January 1, 2016 and May 11, 2021. Non-immigrant refers to persons who are Canadian citizens by birth. Non-permanent resident refers to persons from another country with a usual place of residence in Canada and who have a work or study permit or who have claimed refugee status (asylum claimants). Year of immigration refers to the year in which the immigrant first obtained their
reference yearThe census income reference year is the calendar year prior to the census reference day. For the 2021 Census, the income reference year was January 1 to December 31, 2020.Indigenous identityRefers to whether the person identified with the Indigenous peoples of Canada. This includes those who identify as First Nations (North American Indian), Métis and/or Inuk (Inuit), and/or those who report being Registered or Treaty Indians (that is, registered under the Indian Act of Canada), and/or those who have membership in a First Nation or Indian band. Aboriginal peoples of Canada (referred to here as Indigenous peoples) are defined in the Constitution Act, 1982, Section 35 (2) as including the Indian, Inuit and Métis peoples of Canada.IndustryRefers to the general nature of the business carried out in the establishment where the person worked. The industry data are produced according to the North American Industry Classification System (NAICS).Knowledge of non-official languagesRefers to whether the person can conduct a conversation in a language other than English or French. For a child who has not yet learned to speak, this includes languages that the child is learning to speak at home. The number of languages that can be reported may vary between Census surveys, depending on the objectives of the survey.Knowledge of of official languagesRefers to whether the person can conduct a conversation in English only, French only, in both or in neither language. For a child who has not yet learned to speak, this includes languagesLabour force participationRefers to the total labour force population in that group.		10 th percentile of the adjusted household after-tax income. The 90 th percentile means 90% of the population has income that falls below this threshold. The 10 th percentile means
identityincludes those who identify as First Nations (North American Indian), Métis and/or Inuk (Inuit), and/or those who report being Registered or Treaty Indians (that is, registered under the Indian Act of Canada), and/or those who have membership in a First Nation or Indian band. Aboriginal peoples of Canada (referred to here as Indigenous peoples) are defined in the Constitution Act, 1982, Section 35 (2) as including the Indian, Inuit and Métis peoples of Canada.IndustryRefers to the general nature of the business carried out in the establishment where the person worked. The industry data are produced according to the North American Industry Classification System (NAICS).Knowledge of non-official languagesRefers to whether the person can conduct a conversation in a language other than English or French. For a child who has not yet learned to speak, this includes languages that the child is learning to speak at home. The number of languages that can be reported may vary between Census surveys, depending on the objectives of the survey.Knowledge of of official languagesRefers to whether the person can conduct a conversation in English only, French only, in both or in neither language. For a child who has not yet learned to speak, this includes languagesLabour force participationRefers to the total labour force in that group, expressed as a percentage of the total population in that group.		The census income reference year is the calendar year prior to the census reference day .
Knowledge of official languagesRefers to whether the person can conduct a conversation in a language other than English or French. For a child who has not yet learned to speak, this includes languages that the child is learning to speak at home. The number of languages that can be reported may vary between Census surveys, depending on the objectives of the survey.Knowledge of official languagesRefers to whether the person can conduct a conversation in English only, French only, in both or in neither language. For a child who has not yet learned to speak, this includes languagesLabour force participationRefers to the total labour force in that group, expressed as a percentage of the total population in that group.		includes those who identify as First Nations (North American Indian), Métis and/or Inuk (Inuit), and/or those who report being Registered or Treaty Indians (that is, registered under the Indian Act of Canada), and/or those who have membership in a First Nation or Indian band. Aboriginal peoples of Canada (referred to here as Indigenous peoples) are defined in the Constitution Act, 1982, Section 35 (2) as including the Indian, Inuit and Métis
non-official languagesor French. For a child who has not yet learned to speak, this includes languages that the child is learning to speak at home. The number of languages that can be reported may vary between Census surveys, depending on the objectives of the survey.Knowledge of official languagesRefers to whether the person can conduct a conversation in English only, French only, in both or in neither language. For a child who has not yet learned to speak, this includes languagesLabour force participationRefers to the total labour force in that group, expressed as a percentage of the total population in that group.	Industry	person worked. The industry data are produced according to the North American Industry
official languagesboth or in neither language. For a child who has not yet learned to speak, this includes languages that the child is learning to speak at home.Labour force participationRefers to the total labour force in that group, expressed as a percentage of the total population in that group.	non-official	or French. For a child who has not yet learned to speak, this includes languages that the child is learning to speak at home. The number of languages that can be reported may
<i>participation</i> population in that group.	official	both or in neither language. For a child who has not yet learned to speak, this includes
	participation	

Labour force status Refers to whether a person was employed, unemployed or not in the labour force during the reference period. • In the labour force refers to persons who during the reference period were either envalable to contribute to the production of goods and services falling within the System of National Accounts production boundary. • Not in the labour force refers to persons who were neither employed or unemployed during the reference period. This includes persons who, during the reference period were either unable to work or unavailable for work. It also includes persons who were without work and who had neither actively looked for work in the past four weeks nor had a job to start within four weeks of the reference period. Language spoken most often at home status Refers to the language spoken most often at home by the individual. A person can report more than one language as "spoken most often to the child at home. Low income measure after-tax (LIM- AT) Refers to a dollar threshold that defines low income as half of the median adjusted after- tax income of Canadian households, where "adjusted" indicates that the number of people in a household is taken into account. Persons whose income falls below this amount are considered to be in low income based on LIM-AT. For reference, the LIM-AT threshold for a 1-person household in 2020 was \$26,503. Low-income status Refers to the position of a person in relation to the low income has used all share the same income status. Marital status Refers to a person who is living in a common-law union. All persons aged less than 15 are considered as never married and not living common law. Possible marital statuses are:		
 employed or unemployed. The labour force consists of persons who contribute or are available to contribute to the production of goods and services falling within the System of National Accounts production boundary. Not in the labour force refers to persons who were neither employed nor unemployed during the reference period. This includes persons who were without work and who had neither actively looked for work in the past four weeks nor had a job to start within four weeks of the reference period. Language spoken most often at home by the individual. A person can report more than one language spoken most often at home" if the languages are spoken often at home is the language is spoken most often at home is the language is spoken most often at home is the language is the language spoken most often of the othical at home is the language is the language spoken most often at home is the language spoken most often of the othical thome. Low income measure after tax (LML to speak, this is the language spoken most often of the othical at home is in how show in the account are accounted to the same into account. Persons whose income falls below this amount are considered to be in low income based on LIM-AT. For reference, the LIM-AT threshold for a 1-person household is taken to account are accounted at the same income status. Marital status Refers to the position of a person is living in a common-law union as well as the legal marital status of those who are not living in a common-law union as well as the legal marital status of the expansion is living in a common-law union as well as the legal marital status of those who are not living in a common-law union as well as the legal marital status of those who are not living in a common-law union as well as the legal marital status of those who are not living in a common-law union as well as the legal status are not included in this category. Mortied: Refers to a person who has ob		the reference period.
 were either unable to work or unavailable for work. It also includes persons who were without work and who had neither actively looked for work in the past four weeks nor had a job to start within four weeks of the reference period. Language spoken most often at home by the individual. A person can report more than one language spoken most often at home if the languages are spoken called the or she feels most comfortable. For a child who has not yet learned to speek, this is the language spoken most often to the child at home. Low income measure attretter the spoke of Canadian households, where "adjusted" indicates that the number of people in a household is taken into account. Persons whose income as half of the median adjusted after-tax (LIM AT) Refers to the position of a person who is were "adjusted" indicates that the number of people in a household is taken into account. Persons whose income falls below this amount are considered to be in low income based on LIM-AT. For reference, the LIM-AT threshold for a 1-person household in 2020 was \$26,503. Low-income Refers to the position of a person is relation to the low income measure after-tax (LIM-AT) during the income reference year. Members of a household all share the same income status. Marital status Refers to whether or not a person is living in a common-law union as well as the legal marital status of those who are not living on a common-law union. All persons as a couple but who is not legally married to that person. Includes persons living with asme and opposite sex partners. Divorced: Refers to a person who is laying unith another persons as a couple but who is not legally married to that person includes persons living ownon-law are not included in this category. Maritel: Refers to a person who is gally married and who has not separated or obtained a divorce. Persons living common-law are not includes in this category. Ma		employed or unemployed. The labour force consists of persons who contribute or are available to contribute to the production of goods and services falling within the System of National Accounts production boundary.
spoken most often at homemore than one language as "spoken most often at home" if the languages are spoken equally often. For a person who lives alone, the language spoken most often at home is the language in which he or she feels most comfortable. For a child who has not yet learned to speak, this is the language spoken most often to the child at home.Low income measure after-tax (LIM- AT)Refers to a dollar threshold that defines low income as half of the median adjusted after- tax income of Canadian households, where "adjusted" indicates that the number of people in a household is taken into account. Persons whose income falls below whis amount are considered to be in low income based on LIM-AT. For reference, the LIM-AT threshold for a 1-person household in 2020 was \$26,503.Low-income statusRefers to the position of a person in relation to the low income measure after-tax (LIM- AT) during the income reference year. Members of a household all share the same income status.Marital statusRefers to whether or not a person is living in a common-law union. All persons aged less than 15 are considered as never married and not living common law. Possible marital statuses are:• Common-law: Refers to a person who is living with another person as a couple but who is not legally married to that person. Includes persons living common-law are not included in this category.• Married: Refers to a person who is legally married and who has not separated or obtained a divorce. Persons living common-law are not included in this category.• Married: Refers to a person who is legally married and who has not obtained a divorce. Persons living common-law are not included in this category.• Married: Refers to a person who is legally married and who has not obtained a divorce.		were either unable to work or unavailable for work. It also includes persons who were without work and who had neither actively looked for work in the past four weeks nor
measure after-tax (LIM- AT)tax income of Canadian households, where "adjusted" indicates that the number of people in a household is taken into account. Persons whose income fails below this amount are considered to be in low income based on LIM-AT. For reference, the LIM-AT threshold for a 1-person household in 2020 was \$26,503.Low-income statusRefers to the position of a person in relation to the low income measure after-tax (LIM- 	spoken most	more than one language as "spoken most often at home" if the languages are spoken equally often. For a person who lives alone, the language spoken most often at home is the language in which he or she feels most comfortable. For a child who has not yet
statusAT) during the income reference year. Members of a household all share the same income status.Marital statusRefers to whether or not a person is living in a common-law union as well as the legal marital status of those who are not living in a common-law union. All persons aged less than 15 are considered as never married and not living common law. Possible marital statuses are:•Common-law: Refers to a person who is living with another person as a couple but who is not legally married to that person. Includes persons living with same and opposite sex partners.•Divorced: Refers to a person who has obtained a legal divorce and who has not 	measure after-tax (LIM-	tax income of Canadian households, where "adjusted" indicates that the number of people in a household is taken into account. Persons whose income falls below this amount are considered to be in low income based on LIM-AT. For reference, the LIM-AT threshold for
 marital status of those who are not living in a common-law union. All persons aged less than 15 are considered as never married and not living common law. Possible marital statuses are: Common-law: Refers to a person who is living with another person as a couple but who is not legally married to that person. Includes persons living with same and opposite sex partners. Divorced: Refers to a person who has obtained a legal divorce and who has not remarried and are not living with a person as a couple. Persons living common-law are not included in this category. Married: Refers to a person who is legally married and who has not separated or obtained a divorce, and whose spouse is living. Includes persons married to same and opposite sex spouses. Separated: Refers to a person who is married but who no longer lives with his/her spouse (for any reason other than illness, work or school) and who has not obtained a divorce. Persons living common-law are not included in this category. Single: A person who has not remarried. Persons living common-law are not included in this category. Widowed: A person who has lost his/her spouse through death and who has not remarried and are not living with a person as a couple. Persons living common-law are not included in this category. 		AT) during the income reference year. Members of a household all share the same
 who is not legally married to that person. Includes persons living with same and opposite sex partners. Divorced: Refers to a person who has obtained a legal divorce and who has not remarried and are not living with a person as a couple. Persons living common-law are not included in this category. Married: Refers to a person who is legally married and who has not separated or obtained a divorce, and whose spouse is living. Includes persons married to same and opposite sex spouses. Separated: Refers to a person who is married but who no longer lives with his/her spouse (for any reason other than illness, work or school) and who has not obtained a divorce. Persons living common-law are not included in this category. Single: A person who has not remarried or a person whose marriage has been annulled and who has not remarried. Persons living common-law are not included in this category. Widowed: A person who has lost his/her spouse through death and who has not remarried and are not living with a person as a couple. Persons living common-law are not included in this category. Widowed: A person who has lost his/her spouse through death and who has not remarried and are not living with a person as a couple. Persons living common-law are not included in this category. 	Marital status	marital status of those who are not living in a common-law union. All persons aged less than 15 are considered as never married and not living common law. Possible marital
 Divorced: Refers to a person who has obtained a legal divorce and who has not remarried and are not living with a person as a couple. Persons living common-law are not included in this category. Married: Refers to a person who is legally married and who has not separated or obtained a divorce, and whose spouse is living. Includes persons married to same and opposite sex spouses. Separated: Refers to a person who is married but who no longer lives with his/her spouse (for any reason other than illness, work or school) and who has not obtained a divorce. Persons living common-law are not included in this category. Single: A person who has never married or a person whose marriage has been annulled and who has not remarried. Persons living common-law are not included in this category. Widowed: A person who has lost his/her spouse through death and who has not remarried and are not living with a person as a couple. Persons living common-law are not included in this category. 		who is not legally married to that person. Includes persons living with same and
 obtained a divorce, and whose spouse is living. Includes persons married to same and opposite sex spouses. Separated: Refers to a person who is married but who no longer lives with his/her spouse (for any reason other than illness, work or school) and who has not obtained a divorce. Persons living common-law are not included in this category. Single: A person who has never married or a person whose marriage has been annulled and who has not remarried. Persons living common-law are not included in this category. Widowed: A person who has lost his/her spouse through death and who has not remarried and are not living with a person as a couple. Persons living common-law are not included in this category. 		• Divorced: Refers to a person who has obtained a legal divorce and who has not remarried and are not living with a person as a couple. Persons living common-law are
 spouse (for any reason other than illness, work or school) and who has not obtained a divorce. Persons living common-law are not included in this category. Single: A person who has never married or a person whose marriage has been annulled and who has not remarried. Persons living common-law are not included in this category. Widowed: A person who has lost his/her spouse through death and who has not remarried and are not living with a person as a couple. Persons living common-law are not included in this category. Median Refers to the middle dollar value where half of the population earns more, and half of the 		obtained a divorce, and whose spouse is living. Includes persons married to same and opposite sex spouses.
 annulled and who has not remarried. Persons living common-law are not included in this category. Widowed: A person who has lost his/her spouse through death and who has not remarried and are not living with a person as a couple. Persons living common-law are not included in this category. Median Refers to the middle dollar value where half of the population earns more, and half of the 		spouse (for any reason other than illness, work or school) and who has not obtained a divorce. Persons living common-law are not included in this category.
remarried and are not living with a person as a couple. Persons living common-law are not included in this category.MedianRefers to the middle dollar value where half of the population earns more, and half of the		annulled and who has not remarried. Persons living common-law are not included in this category.
		remarried and are not living with a person as a couple. Persons living common-law are

Mobility status	 Several terms refer to whether a person lived in the same residence on the <u>census</u> <u>reference day</u> as they did on the same date one or five years earlier. Non-mover: Refers to a person who has not moved to a new residence. Mover: Refers to a person who has moved from one residence to another. Non-migrant: Refers to a person who did move but remained in <u>Calgary</u>. Migrant: Refers to a person who moved to Calgary from a different city, town, village, or Indian reserve. Internal migrant: Refers to a person who moved to Calgary from a different city, town, village, or Indian reserve within Canada. External migrant: Refers to a person who moved to Calgary from a different country.
Mode of transportation to work	Refers to the main mode of transportation a person uses to travel between their home and their place of work. Persons who used more than one mode of transportation were asked to identify the single mode they used for most of the travel distance. The question does not measure multiple modes of transportation, nor does it measure the seasonal variation in mode of transportation or trips made for purposes other than the commute from home to work.
<i>Mother tongue (First language learned at home)</i>	Refers to the first language learned at home in childhood and still understood by the person at the time the data was collected. If the person no longer understands the first language learned, the mother tongue is the second language learned. For a person who learned more than one language at the same time in early childhood, the mother tongue is the language this person spoke most often at home before starting school. The person has more than one mother tongue only if they learned these languages at the same time, and still understands them. For a child who has not yet learned to speak, the mother tongue is the language spoken most often to this child at home. A child who has not yet learned to speak has more than one mother tongue only if these languages are spoken to them equally often so that the child learns these languages at the same time.
Occupation	Refers to the kind of work performed in a job, a job being all the tasks carried out by a particular worker to complete their duties. An occupation is a set of jobs that are sufficiently similar in work performed. The occupation data are produced according to the National Occupational Classification [NOC] 2021.
One-parent	Refers to mothers or fathers, with no married spouse or common-law partner present, living in a dwelling with one or more children.
Place of birth	Refers to the name of the geographic location where the person was born. The geographic location is specified according to boundaries current at the time the data are collected, not the boundaries at the time of birth. For a breakdown of the countries included in each continent, please refer to the <u>Countries and Areas of Interest for Social Statistics –</u> <u>SCCAI 2019</u> .
Population in private households	Refers to all persons or group of persons who occupy the same dwelling and do not have a usual place of residence elsewhere in Canada or abroad. For census purposes, households are classified into three groups: private households, collective households, and households outside Canada. Unless otherwise specified, all data in census products are for private households only. Includes Canadian citizens and landed immigrants whose usual place of residence is Canada. Also includes refugee claimants, holders of work and study permits, Canadian citizens and landed immigrants at sea or in port aboard merchant or government vessels, and Canadian citizens away from Canada on military or diplomatic business. Excludes government representatives and military members of other countries and residents of other
	countries visiting Canada.

Religion	 Refers to a person's self-identification as having a connection or affiliation with any religious denomination, group, body, or other religiously defined community or system of belief. Religion is not limited to formal membership in a religious organization or group. For infants or children, religion refers to the specific religious group or denomination in which they are being raised, if any. Persons without a religious connection or affiliation can self-identify as atheist, agnostic or humanist, or can provide another applicable response.
Total income	Refers to sum of income of a regular and recurring nature, including employment income, pension income, investment income, income from government programs, other regular cash income list child support or spousal support payments received during the <u>income</u> <u>reference year</u> . Excludes one-time receipts such as lottery winnings, cash inheritances, lump-sum insurance settlements, tax-free savings account and registered retirements savings plan withdrawals, and capital gains. In the context of individuals, it is calculated for those with income from certain sources, before income taxes and deductions, during a specified reference period.
Visible minority (Racialized population)	Refers to persons, other than Indigenous peoples, who are non-Caucasian in race or non- white in colour. In 2021 Census products, the term "visible minority" has been replaced by the terms "racialized population" or "racialized groups", reflecting the increased use of these terms in the public sphere.
Ward	Refers to the Calgary ward boundaries. Wards are specific local regions within Calgary that are comprised of multiple communities. The boundaries of Calgary's wards are reviewed and revised every four years as Calgary grows. Hence, comparisons should not be drawn between wards over time. For the 2021 Census of Canada, ward boundaries from 2021 were used.